

File Name: canon mv20 manual.pdf Size: 3971 KB Type: PDF, ePub, eBook Category: Book Uploaded: 1 May 2019, 14:46 PM Rating: 4.6/5 from 554 votes.

Status: AVAILABLE

Last checked: 18 Minutes ago!

In order to read or download canon mv20 manual ebook, you need to create a FREE account.

Download Now!

eBook includes PDF, ePub and Kindle version

<u> Register a free 1 month Trial Account.</u>
Download as many books as you like (Personal use)
<u>Cancel the membership at any time if not satisfied.</u>
] Join Over 80000 Happy Readers

Book Descriptions:

We have made it easy for you to find a PDF Ebooks without any digging. And by having access to our ebooks online or by storing it on your computer, you have convenient answers with canon mv20 manual . To get started finding canon mv20 manual , you are right to find our website which has a comprehensive collection of manuals listed.

Our library is the biggest of these that have literally hundreds of thousands of different products represented.


×

canon mv20 manual




We delete comments that violate our policy, which we encourage you to read. Discussion threads can be closed at any time at our discretion. The pages are then spiral bound with a clear acetate front cover and red card back cover, held together with a strong white wire. Your manual will lay flat when open. This camcorder is also known as USA ELURA Japan PV1. There are a few marks to the camcorder as would be expected with a item which has been used and is several years old. Verisign. The model is equipped with an Optical Image Stabilizer employing Canon's original lens shift imagestabilizing technology. The system compensates for camera shakea common occurrence when shooting by hand or in a moving vehicleto ensure smooth, steady, naturallooking images in all shooting modes. The innovative lensshift system also contributes to the camcorder's compact, lightweight body and, unlike electronic imagestabilizing methods used in competitive models, optically corrects camera shake, resulting in absolutely no degradation of image resolution. A Progressive Scan CCD image sensor realizes high resolution video and still images. Each and every lightgathering pixel on the CCD is used to produce a fullframe video image 60 times per second. Conventional interlacetype CCDs only create a half frame of image data alternately every 60th of a second, which can result in an annoving image flicker on the television screen when the playback is paused. By contrast, Canon's Progressive Scan CCD enables users to capture sharp, blurfree still images even when shooting rapidly moving subjects. The ordinary American is hard to imagine that there is life outside of the NTSC space Greeting Stefan Antwort von rippi77 no, no ve surfed a bit and Ive learned dfas must uninstall windows SP2, thanks anyway I had this problem with my Canon MV20 synonymous. Apparently it was caused by the installation of Service Pack 2 of Windows XP.http://vendax.ro/files/dsc-biology-lab-manual.xml

 canon mv20 manual, canon mv20 manual, canon mv20 manual pdf, canon mv20 manual download, canon mv20 manual free, canon mv20 manual downloads, canon m200 manual.



Experiments with Drivers upgrades or downgrades for the Firewire interface brought no change. Then I tried the same thing with the drivers on in Device Manager. There were 14 files listed under Driver Details. I wanted it with the older versions from the Service Pack 1, etc. Again and again the files from SP2 was installed. It is for example in the C WINDOWSsystem32dllcache. With this change, my video works broadcast again as before the installation of SP2. I hope it helps synonymous with you. The old image I have now, however, availed little. I had already installed SP2 over a year ago and since then plugged my camcorder not s.PC. I had hoped for a safety stop of SP2 profit. An uninstall of SP2 after all this time I consider risky for something. Perhaps I would throw back to the zero hour of my PC life. Love Greetings Edgar Antwort von Skippy Here is the detailed procedure directly from Microsoft explain then proceed, note that is, every point that the note please synonymous, because otherwise after connecting the camera will not work again It is possible the drivers MSDV.sys again back to the old Xp sp1 It should first state to bring the data secured. If this is not the case, then look up, whether the version number of MSDV File SYS is less than 5.3.2600.2180. it can happen synonymous when the camera comes back on, the the system twice after msdv.sys Drivers. asks, then Drivers Select and confirm msdv.sys of XPSP1 forever. Find this no go. Find this no go. In my post above you still stands as one force to remove the patch synonymous on German Windows XP. This works synonymous with XP Home Edition, saw it myself on my German XP Home Edition done so and has worked. Anyway, it worked. My Panasonic camcorder is once again kind enough to share data s.den Calculator. Previously, I had also the problem that broke off the Firewire connection. Incidentally, the abovementioned in other contributions, patches have not helped

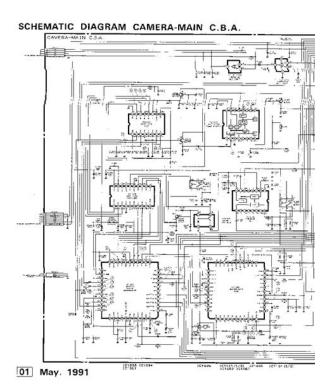
me.http://www.nutstudio.it/userfiles/dsc-alarm-system-programming-manual.xml



Without regard to the tip of Skippy and the indication of Firewire HDVsplit to capture problems I had with my HV10 gekloppt probably already in the bin. DVCapturing ueber FireWire Festplatte schnell genug. Hilft Timebase Correction. Blackmagic UltraStudio Monitor 3G und Recorder 3G 3GSDI und HDMI Capturing und Playback per Thunderbolt 3. Our Canon Camcorder parts range is available for delivery worldwide and for UK customers there is the option of next day delivery on all in stock Canon Camcorder spare parts. Buy today and save money with a doityourself Canon Camcorder repair. You will need to look in your user guide before purchasing. Prices subject to change. Errors and omissionsTo find out what cookies we use and why we use them, click here. If you are happy to continue, click here. We stand behind our Camcorder Batteries because we know we have the best for you. If you find a replacement CANON MV20 Battery with the identical specifications and warranty advertised at a lower price by another online retailer, please let us know and we will beat that price. Advanced Gday Sign in to bid or buy eBay Deals Coles on eBay Help Sell Watch List Expand Watch list Loading. Something went wrong. Sell on eBay Sell Camcorders User Agreement, Privacy, Cookies and AdChoice Norton Secured powered by Verisign. All our Canon Camcorder parts are covered by our price match promise, with many parts available for Next Day UK Delivery. Our range includes everything you need to save money with a doityourself Camcorder repair as well as guality Camcorder care, cleaning and maintenance products. In our Appliance Advice Centre youll find helpful hints and tips to take the hassle out of Canon Camcorder repairs as well as advice on fitting popular Camcorder spare parts and the latest appliance repair videos which cover everything from how to repair a Camcorder to fixing common Camcorder faults. You will need to look in your user guide before purchasing. Prices subject to change.

You can choose whether to manage these or allow them all. View Cookie Policy. You can choose whether to manage these or allow them all. See our cookies page for more information. For example theyre used to recognise you when you return to our website. If you do not allow these cookies then some or all of these services may not function properly.We use this data to customise the marketing content you see on websites, apps and social media. They also help us understand the performance of our marketing activities. These cookies are set by us or our carefullyselected third parties. Please

email us if youre running the latest version of your browser and you still see this message. The actual Open Box product may differ in packaging and included accessories, but has been tested to ensure basic functionality. Most customers receive within 59 days.Click here for more details. Secure shopping made faster. Check out with PayPal. Some manufacturers place restrictions on how details of their products may be communicated. Some manufacturers place restrictions on how details of their products may be communicated. Some manufacturers place restrictions on how details of their products may be communicated. Some manufacturers place restrictions on how details of their products may be communicated. Some manufacturers place restrictions on how details of their products may be communicated. Some manufacturers place restrictions on how details of their products may be communicated. Some manufacturers place restrictions on how details of their products may be communicated. Some manufacturers place restrictions on how details of their products may be communicated. Some manufacturers place restrictions on how details of their products may be communicated. Some manufacturers place restrictions on how details of their products may be communicated. Some manufacturers place restrictions on how details of their products may be communicated. Some manufacturers place restrictions on how details of their products may be communicated. Some manufacturers place restrictions on how details of their products may be communicated. Some manufacturers place restrictions on how details of their products may be communicated. Some manufacturers place restrictions on how details of their products may be communicated. Some manufacturers place restrictions on how details of their products may be communicated. Sortimentet med kompakta EOS M och EOS Rsystemkameror i fullformat ger kraften hos en spegelreflexkamera i ett kompakt kamerahus. Vi gor allt vi kan for att forutse, forbereda och minska eventuella avbrott i var verksamhet. Vara repa




http://www.raumboerse-luzern.ch/mieten/bosch-nexxt-100-series-manual

You won't get NextDay delivery on this order because your cart contains items that aren't "NextDay eligible". In your cart, save the other items for later in order to get NextDay delivery. Oops! There was a problem with saving your items for later. You can go to cart and save for later there. The package includes an AC wall charger, a 12V cigarette lighter adapter DC car cable, and a free European AC plug adapter. Its slim, lightweight design makes the charger extremely convenient for travel use and it is one of the most compact battery chargers on the market. Your purchase of this adapter comes with 100% satisfaction of 30day money back guarantee and 1 year replacement warranty. Your satisfaction is very important to us, if you have any questions or concerns, please email to us at any time, we will respond to your inquiry in a timely fashion. About This Item We aim

to show you accurate product information. Manufacturers, The package includes an AC wall charger, a 12V cigarette lighter adapter DC car cable, and a free European AC plug adapter. Its slim, lightweight design makes the charger extremely convenient for travel use and it is one of the most compact battery chargers on the market. Your purchase of this adapter comes with 100% satisfaction of 30day money back guarantee and 1 year replacement warranty. Your satisfaction is very important to us, if you have any questions or concerns, please email to us at any time, we will respond to your inquiry in a timely fashion. AC wall and DC car 2in1 external battery charger kit; Not work as AC adapter, power cord, nor USB cable Foldable flat pin plug allows easy storage and makes it a compact battery charger Auto switching power voltage is from 110V240V and it comes with a free European AC plug adapter Specifications Condition New Brand iTEKIRO Customer Reviews Write a review Be the first to review this item.

https://www.firstimpressionspro.com/images/bush-pvr-manual.pdf



Ask a question Ask a question If you would like to share feedback with us about pricing, delivery or other customer service issues, please contact customer service directly. So if you find a current lower price from an online retailer on an identical, instock product, tell us and well match it. See more details at Online Price Match. All Rights Reserved. To ensure we are able to help you as best we can, please include your reference number Feedback Thank you for signing up. You will receive an email shortly at Here at Walmart.com, we are committed to protecting your privacy. Your email address will never be sold or distributed to a third party for any reason. If you need immediate assistance, please contact Customer Care. Thank you Your feedback helps us make Walmart shopping better for millions of customers. OK Thank you! Your feedback helps us make Walmart shopping better for millions of customers. Sorry. We're having technical issues, but we'll be back in a flash. Done. It features the latest battery technology and uses Agrade components that meet or exceed the original manufacturers specifications, ensuring that you get to use your camcorder for longer. This battery is supplied with a two year warranty. This battery replaces the following models Canon BP608, BP608A, BP617 A replacement item will be provided for any defective, damaged on receipt.We know that you are not just buying a battery or charger; you are buying a piece of kit which allows you. Our Photographer of the month gives exclusive interviews, hints, tips and valuable advice on how to get the very best from your camera. Updated daily, it is the only place for everything photography. The units record to Compact flash cards2 slots, which can be changed while recording. The XF100 and XF105 feature two XLR inputs and one 3.5 mm stereo minijack for

recording audio. The video is recorded to the MXF file format.

http://1a-vermietung.com/images/bush-radios-manuals.pdf



The camera was designed for the prosumer market, and was very popular with independent filmmakers. The XL1 was the followup camera to the GL1, and it adds new features such as a more powerful 3CCD system. The successor to the XL1s is the Canon XL2. The XL1 and XL1s have many features of a highend camera such as interchangeable lenses, viewfinders, and XLR inputs. Many features of the XL1s were carried over into the Canon GL2 and XL2. The cameras features includeThe XL2 is the big brother to the GL family and the successor of theIt is succeeded by the Canon XLH1 with a similar 20x lens and similar design, but in black.Some of these includeThis makes it useful for use with wireless microphones or other audio sources. The XL2 records to a miniDV tape and can export to a computer via a FireWire IEEE 1394 port. The XL2 is one of only a few cameras that can record to all 4 miniDV audio tracks simultaneously. It is the successor to the Canon XL2 which is the successor to the widely used Canon XL1s. It can shoot in the HDV standard resolution of 14401080 pixels and has 3 native interlaced 14401080 CCDs The photosites are 1.331 aspect ratio, allowing for a full 169 frame. where Sonys HVRV1U has 9601080 diagonal photosites, and Panasonics AGHVX200 pixel shifted 960540 goes to 12801080 but theoretically with pixel shift, has a resolution of 1440810. Theres also component uncompressed HD output. Every two of the 48 fields are captured at precisely the same moment in time providing an image capture in camera without the need of any additional internal cooling devices for the CCDs. The technology is similar to the DIGIC II that Canon uses for their digital still cameras. Much of the technology is being kept under wraps, and the manufacturer of the CCDs is being kept secret. The NTSC configuration supports NTSC DV and NTSC HDV 1080i 60 30f and 24f. The PAL configuration supports PAL DV and HDV at 1080i50.

As of January 29, 2007, Final Cut Pro does not support Standard Definition 24f or 30f.Canons 24f, 25f, and 30f are not crosscompatible with Sonys implementation of HDV. No 1080 HDV footage will

play on JVC HDV cameras or decks. The kit lens includes an iris ring and a more sensitive zoom. The H1S and H1A also have a stronger headphone jack. They are no longer made out of plastic, but metal, making them less prone to breaking. The form factor of the cameras is a close successor to the Canon GL2, with the newer HDV models being slightly larger and heavier. The cameras are marketed towards independent and documentary filmmakers, and for broadcasters and journalists for electronic news gathering. The cameras were originally released in 2006, the updated versions XHA1s and XH G1s came out in December 2008. The camera is capable of shooting and recording with either 60 Hz or 50 Hz scanning rates. CCDs are the image sensor technology used in the camera with a resolution of 1440 1080 in high definition Mode. These settings allow the operator to develop a look for the production within the camera.A progressive video output is available via a FireWire IEEE 1394 port. 1080i or 480i component video is via a D3 connector more commonly seen on Japanese consumer electronics.Instead, sensors measure the movement of the rings and electronically drive the lens through builtin motors allowing for smoother operation and more feedback telling the user exactly what focal range, aperture fnumber and zoom number the lens is set to. The lens thread supports 72 mm filters and adapters such as fisheye and wide angle lenses. The XH A1 provides two channels of audio through the builtin microphone or via external XLR audio. It has a fixed fluorite zoom lens and records to MiniDV cassettes. Its operating weight, when batteries and tapes are included, is under four pounds.

https://www.hagensmarketing.com/wp-content/plugins/formcraft/file-upload/server/content/files/162 723040dcef3---breadman-tr-1000-bagel-maker-manual.pdf

While this was entirely in the overscan area of broadcast television, the improvement is visible in conversions to film and in video distributed on the web. The GL2 also introduced features for digital effects and colour bars incamera, as well as 1.7 Megapixel still camera features for use with an SD Card.It was sold in North America under the name Optura 100 MC.It was replaced by the Optura 200 MC, which has a nearly identical exterior appearance. It features a 16 optical zoom and a 320. It also features manual adjustment for brightness, audio volume, exposure, white balance and has several builtin digital effects, including nine fades and nine video effects. The MVX100i also has the ability to take still pictures that can be saved to an SD memory card, and can record video in long and short play. The audio system is a PCM digital stereo and can capture in 16 or 12 bits. The terminal features sockets for headphones, external microphones, analoguein, direct print, AV and Svideo, and the video is captured to a computer via either FireWire or USB. It has an accessory shoe on the top and takes a Liion battery.DV can be recorded in both 43 and 169 formats. In Europe, the camcorder is called the HV10E and features PAL DV recording in addition to HDV 1080i50 mode. The HV10 does 1080i60 and NTSC. It can capture video at the full 1920 1080 interlaced resolution, however the horizontal resolution is reduced when it is stored to tape in the HDV standard of 1440 1080 resolution. It is the successor to the HV10, which was Canons first consumer HDV camcorder. In PAL regions, it can record in native 25p mode and as such does not require the same pulldown removal techniques that the NTSC edition does. The camera is capable of recording in both HDV and DV formats, on MiniDV, though its unable to record 24p in the DV format. The replacement for the HV20, the HV30, was released in March 2008, soon followed by the HV40.It was announced in January 2008 and went on sale in March 2008.

In the NTSC version, it is the first consumergrade camcorder to shoot 1080p30 video in addition to PF24 24fps mode that was pioneered by its predecessor, the HV20. The HV30 has since been replaced by the 2009 model, the HV40.In PAL regions, it can record in 25p mode, which is also recorded to tape in PsF fashion. The PAL version does not record 30p or 24p. The camera is capable of recording in both HDV and DV formats, onto MiniDV tape, though its unable to record 24p in the DV format.The latter was the only 24 FPS format available on the HV20 and HV30.The size of the hard disk drive is 40 GB.Fifteen VIXIA HF10 units were used as crashcams during the filming of

Crank High Voltage. The camcorders record high definition AVCHD video onto a secure digital memory card. It has no viewfinder and no focus ring. The HF100 uses fullsize SDHC memory cards. One 4GB card can fit roughly 30 minutes of video at highest quality setting FXP. A Class 4 or higher card is required to be able to record in FXP mode. In earlier versions of the firmware, Class 10 cards could not be used to record in FXP mode. Firmware version 1.0.3.0 released in July 2011 enabled support for Class 10 cards. The only major difference is the size of the included internal flash memory. These are the consumer entry level models. LANC jack is only available using the RAV1 advanced mini shoe adapter. 37mm filter ring.Retrieved 20070501. Canon camcorders Hidden categories Wikipedia articles needing clarification from January 2011 By using this site, you agree to the Terms of Use and Privacy Policy. Sony news in your inbox. Download our apps. Support Support Self Support Contact Support Community Register a Product Sign In Favorites Sony Rewards Electronics Registration Electronics Community Favorites Favorites Search Sony Sites Search Sony To get the full experience on Sony.com, please change your settings to allow JavaScript.

If there is no RESET button, or pressing the button does not resolve the issue, continue with the troubleshooting steps below. Remove the battery from the camera. Remove the AC power supply from the camera. Slide the power switch on the camera to the VTR, VCR or CAMERA mode for 15 seconds. Slide the power switch back to the OFF position. Connect the AC power supply to the camera. Attempt to open the cassette compartment. Go to Product Repair. The camcorder will not play a tape. How to erase the video recorded on a cassette tape. The camcorder will not fastforward or rewind the inserted tape. The PlayMemories Home software will not open, stops responding or has errors. We recommend downloading and installing the latest version of one of the following browsers Our site is not optimized for your current browser. A newer version of your browser may be available Chrome Chrome Download the latest version IE Internet Explorer Download the latest version Firefox Firefox Download the latest version Apple Safari Download the latest version Proceed with current browser for now. NonEmulator mode requires a compatible camera or license. GigE Cameras and Vision HAWK SXGA Color Smart Cameras supported by Visionscape only. You must have Administrator privileges to install AutoVISION and Visionscape. Versions.

https://www.thebiketube.com/acros-bosch-nexxt-300-series-dryer-manual